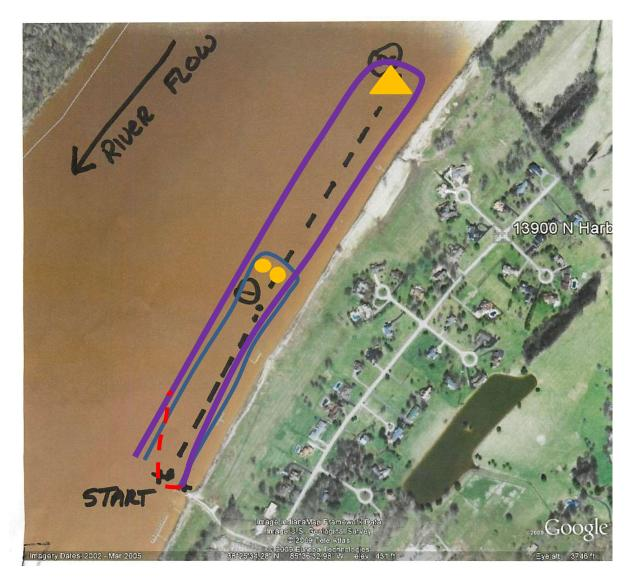
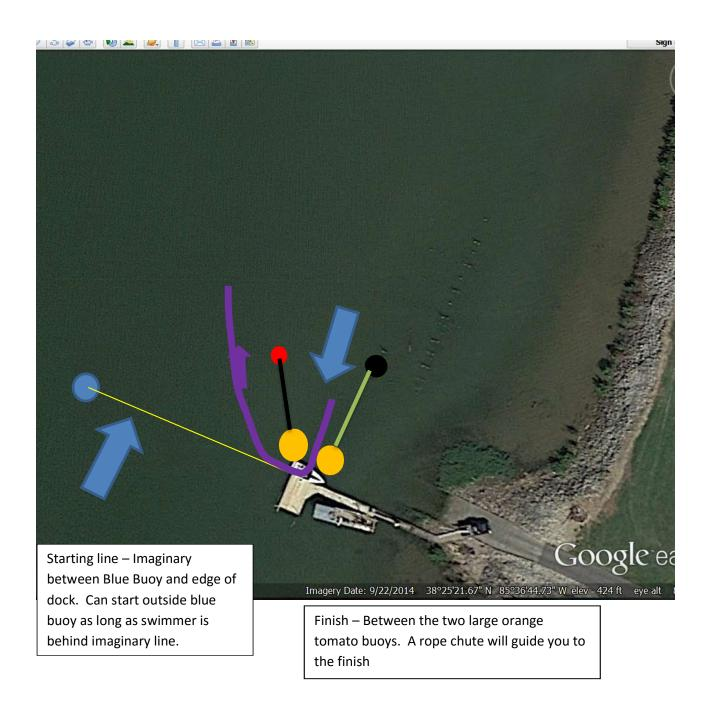
Course for Ohio River Swim



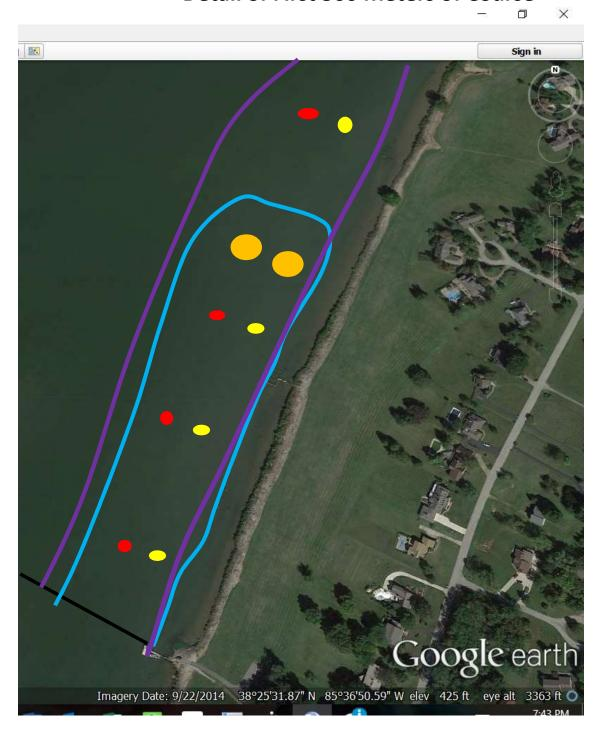
- 1K Swim _____ Turn around the first set of orange tomato buoys and return to the docket finishing in the chute.
- 2K Swim 1 lap of the course. Turn around the large triangular buoy and return to the dock finishing in the chute.
- 4K Swim • 2 laps of the course. Follow the 2K course. Go thru the finish cute and go around the orange tomato buoy return for the 2nd lap.
- Small Red & Yellow Buoys. Small red and yellow buoys mark the kayak zone which is in the middle of the course. Red buoys are on the Indiana side of the river. Yellow buoys are on the Kentucky side of the river. Swimmer should stay out of this area and always have the buoys on their right side.

Details of Start, Finish and 4K Lap Turn



4K Turn – Swimmers will go between the finish buoys and then turn back for another lap of the course. Purple Line.

Detail of First 500 Meters of Course



Path of 1K Race. Turn around the first set of orange tomato

Path of 2K & 4K Swim. Go all the down to the large orange triangular buoy and come back. 4K swim does two laps of the course.

Details of Last Half of Course



Path of 2K & 4K race. Go around the large orange triangle buoy. The 1K swimmers will turn at the first set of orange tomato buoys.